
# 'THE WHINS', 4 SENERIL ROAD, CASTLECAT, BUSHMILLS, BT57 8TR



TEMPLETON ROBINSON



PRICE: OFFERS AROUND £2,500,000

An outstanding family residence in Country Antrim approximately three miles from Bushmills. This hidden gem of a family home exudes a character and charm that will have wide ranging appeal. Approximately 7250 sq ft of accommodation is situated in circa 23 acres of land which includes approximately 10/12 acres of carefully designed and beautifully maintained gardens including an ornamental garden, Japenese garden areas, lawns, shrubberies and an array of outstanding trees, plants and at certain times of the year in a profusion of colour. Additionally there is a man made lake with boat house.

The accommodation comprises a drawing room, dining room, sitting room, family room and a magnificent modern fitted kitchen. Upstairs on two levels are nine well proportioned bedrooms and four bathroom areas.

In addition this well presented and meticulously maintained property benefits from wooden framed double glazed windows, dual oil fired central heating and wood pellet central heating system, a three level garage and storage in stone, a private rear courtyard with an amazing covered deck sitting/barbecue area. We can highly recommend an internal inspection.













- A Magnificent Family Residence in North Antrim with Exceptionally Designed & Maintained Gardens
- Accommodation Extending to Approximately 7250
   sq ft in Approximately 23 Acres of Land
- 4 Main Reception Rooms & 2 Study/Office Spaces
- Superb Modern Kitchen & Dining Area
- 9 Well Proportioned Bedrooms
- 5 Bathroom / Shower Facilities
- Wood Framed Double Glazed Windows
- 2 Principal Heating Systems; Wood Pellet System& Oil Fired Central Heating
- •Excellent Enclosed Courtyard & Curved Outside
  Living & Barbecue Room
- Exceptional Gardens & Adjoining Land Extensing to Approximately 23 Acres
- •Formal Gardens & Man Made Lake Extends to Approximately 10/11 Acres
- •3 Tiered Garage & Storage Area in Stone
- •A Truly Magnificent Residence that will Have Wide Ranging Appeal

















#### THE PROPERTY COMPRISES:

## **GROUND FLOOR**

ENCLOSED ENTRANCE PORCH: Wood panelled walls, ceramic tiled floor.

RECEPTION HALL: Wood panelled walls incorporating fireplace surround and mantle, tiled inset and hearth, cornice ceiling.

DRAWING ROOM: 34' 1" x 20' 8" (10.39m x 6.3m) Feature natural wood flooring, superb fireplace surround and mantle, tiled inset and hearth, open fire, cornice ceiling, ceiling rose, portcullis style room divide opening to dining room if required, French door to south facing veranda.

DINING ROOM: 34' 4" x 19' 3" (10.46m x 5.87m) Feature firepalce surround and mantle, brick inset, open fire, brick hearth, French door to south facing veranda, cornice ceiling, ceiling rose, natural wood flooring.

SITTING ROOM: 25' 7" x 14' 0" (7.8m x 4.27m) Feature natural wood flooring, cornice ceiling, feature polished marble fireplace surround with cast iron inset, decorative tile inlay and open fire.

CLOAKROOM: Wash hand basin, terrazzo style flooring, low flush wc, cloaks cupboard.

SUPERB MODERN FITTED KITCHEN WITH DINING AREA: 44' 0" x 17' 5" (13.41m x 5.31m) Exceptional range of modern high and low level units, polished granite work surfaces, impressive island unit with polished work surface, integrated hardwood dining area on island unit, Stanley range with double oven, grill, five ring ceramic hob, under unit lighting, twin bowl enamel Belfast sink unit with mixer tap and double drainer, plumbed for American fridge freezer, larder unit, ceramic tiled floor, dining area, low voltage spotlights.

FAMILY ROOM: 26' 0" x 12' 0" (7.92m x 3.66m) Feature wood burning stove, solid wood flooring, brick chimney breast, hearth and mantle.

REAR PORCH: Cloakroom with low flush wc, wash hand bsin, cloaks area, stained and leaded glass door to outside.

## FIRST FLOOR

LANDING:

PRINCIPAL BEDROOM: 34' 3" x 20' 3" (10.44m x 6.17m) (into bay window). Sanded and varrnished floor, cornice ceiling, tiled fireplace, mantle and hearth, French door to south facing balcony.

ADJOINING BATHROOM: Roll top bath, low flush wc, pedestal wash hand basin, sanded and varnished floor, circular window.

BEDROOM (2): 24' 0" x 18' 0" (7.32m x 5.49m) Accessed via dressing room area.

BATHROOM: Roll top bath, wash hand basin, original foot bath/floor level basin.

SEPARATE WC: Low flush wc.

BEDROOM (3): 16' 9" x 15' 8" (5.11m x 4.78m) Built-in robes.

BEDROOM (4): 17' 7" x 17' 2" (5.36m x 5.23m) Built-in Sliderobes.

BEDROOM (5): 17' 6" x 13' 0" (5.33m x 3.96m) Range of built-in bedroom furniture.

BEDROOM (6): 16' 7" x 15' 0" (5.05m x 4.57m)

SHOWER ROOM: Shower cubicle, low flush wc, pedestal wash hand basin.

STUDY/OFFICE; 16' 7" x 15' 0" (5.05m x 4.57m) Range of built-in units.

IMPRESSIVE FAMILY BATHROOM; Large family bath, wash hand basin, vanity unit, low flush wc, double shower unit.

## SECOND FLOOR

BEDROOM (7): 16' 7" x 12' 3" (5.05m x 3.73m)

BEDROOM (8): 15' 9" x 13' 2" (4.8m x 4.01m)

BEDROOM (9): 14' 9" x 14' 0" (4.5m x 4.27m)

CRAFT ROOM/STUDY: 25' 6" x 11' 0" (7.77m x 3.35m)









## **OUTSIDE**

PRIVATE ENCLOSED REAR COURTYARD WITH OUTSTANDING COVERED LIVING/DINING & BARBECUE AREA: 19' 4" x 18' 3" (5.89m x 5.56m)

Belfast sink unit with mixer tap, built-in oven/charcoal hob and chimney above, quarry slate flooring, cast iron wood Bunna stove, sitting area, dining area, original well in courtyard, boiler house with new oil fired boiler.

THREE STOREY GARAGE/STORAGE/GYM Remote contol doors.

#### GROUND FLOOR

34' 7" x 31' 4" (10.54m x 9.55m) Utility area plumbed for washing machine. Separate low flush wc, pedestal wash hand basin. Wood pellet heating system.

### FIRST FLOOR

35' 0" x 31' 4" (10.67m x 9.55m) Double remote doors.

# SECOND FLOOR

GYM/STORAGE AREA: 35' 0" x 31' 0" (10.67m x 9.45m)

Surrounding land extending to approximately 23 acres to include approximately 10 acres of carefully designed and beautifully maintained gardens incorporating ornamental garden, Japanese themed garden, woodland areas, lawns, shrubberies and an array of outstanding trees, plants and at certain times of the year a profusion of flowers. Additionally there is a large man made lake with boat house.













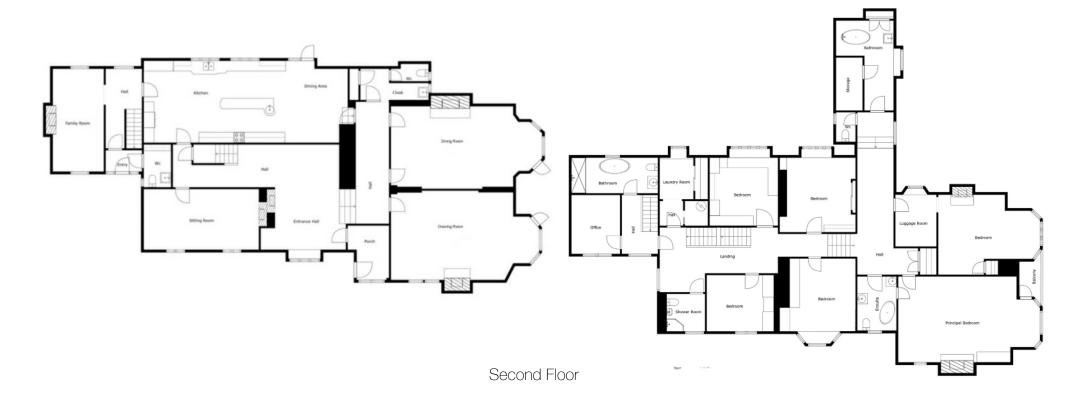


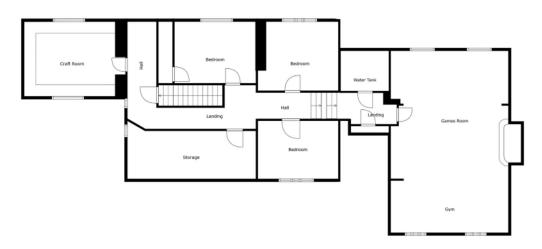


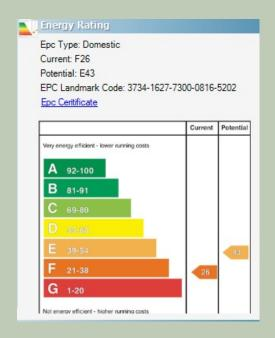




Ground Floor First Floor







### LOCATION:

Heading from Dervock via Derrykeighan towards Bushmills just before turn to Billy turn left into Seneril Road.

Lisburn Road - 028 90 66 3030

Ballyhackamore - 028 90 65 0000

Lisburn - 028 92 66 1700

North Down - 028 90 42 4747

www.templetonrobinson.com

These particulars do not constitute any part of an offer or contract. None of the statements contained in these particulars are to be relied on as statements or representations of fact and intending purchasers must satisfy themselves by inspection or otherwise to the correctness of each of the statements contained in these particulars. The Vendor does not make or give, neither Templeton Robinsor nor any person in its employment has any authority to make or give, any representation or warranty whatever in relation to this property. All dimensions are taken to nearest 3 inches.