TEMPLETON ROBINSON



What a superb location!! Carnalea Railway Halt, Carnalea Golf Club for the golfing enthusiast & the coastal path for the keen walker/ runner all at your doorstep. With so much on offer we are pleased to present this modern contemporary home to the open market. With accommodation over three floors this home gives space and versatile living and bedroom space to suit the needs of many purchasers.

Internally the property enjoys a superb entertainment sized kitchen/dining and living room which enjoys double doors to the landscaped outdoor patio /garden. On the first floor the lounge with granite fireplace and door to balcony with lough glimpses and the principal bedroom with ensuite on the second floor. With three further bedrooms gives the option of a home office for someone working from home. Externally the outdoor space offers low maintenance living but is also ideal for outdoor entertaining.

With so much on offer we anticipate strong demand so don't delay and book a viewing today.

Offers Around £375,000

32 Station Road, Carnalea, Bangor, BT19 1HD

Viewing by appointment through agent 028 9042 4747



- Contemporary Family Home
- Excellent Standard of Decor Throughout
- Entertainment Sized Kitchen/Dining and Living Room direct access to the Enclosed Garden
- Separate Utility Room
- Ground Floor Cloaks with Low Flush Suite
- Lounge on First Floor with Door to Balcony which enjoys Lough Glimpses
- Two First Bedrooms & Family Bathroom
- Two Further Bedrooms to include Principal Room with Ensuite on Second Floor
- Double Glazed Windows/ Gas Heating
- Driveway Parking leading to Integral Garage
- Popular & Sought after Carnalea Location & Only a Short Stroll to the Railway Halt and Coastal Path



The Property Comprises:

Ground Floor

Composite front door.

ENCLOSED ENTRANCE PORCH: Tiled floor. Inner door to:-

ENTRANCE HALL: Service door to integral garage. Cloaks cupboard under stairs. Linen cupboard, built-in shelves and radiator.



CLOAKROOM: Low flush wc, pedestal wash hand basin, ceramic tiled floor, extractor fan. KITCHEN/LIVING/DINING: 20' 1" x 18' 7" (6.12m x 5.66m) Cream kitchen with excellent range of high and low level units, laminate work surfaces. One and a half bowl stainless steel sink unit with mixer tap, integrated dishwasher. Integrated fridge. Space for range, extractor fan and canopy. LED lighting, ceramic tiled floor. Double doors to outside.





UTILITY ROOM: 7' 0" x 5' 0" (2.13m x 1.52m) Stainless steel sink unit with mixer tap, plumbed for washing machine. Built-in cupboard, display shelving. Ceramic tiled floor. GROUND FLOOR CLOAKS WITH WC



First Floor

BEDROOM (4): 12' 3" x 8' 5" (3.73m x 2.57m)



BEDROOM (3): 12' 3" x 10' 3" (3.73m x 3.12m) (at widest points).





BATHROOM: White bathroom suite comprising panelled bath with mixer tap. Fully tiled shower cubicle with thermostatic shower unit, low flush wc, vanity unit. Heated towel rail, fully tiled walls. LED lighting, extractor fan.



LOUNGE: 19' 5" x 18' 9" (5.92m x 5.72m) Accessed via double doors. Solid oak floor. Granite fireplace with gas coal effect fire, LED lighting. Door to balcony with sea glimpse.




Second Floor

BEDROOM (2): 13' 0" x 12' 2" (3.96m x 3.71m) Velux window. Lough View.



PRINCIPAL BEDROOM: 13' 1" x 12' 8" (3.99m x 3.86m) Excellent built-in double robe, views of the lough.

ENSUITE SHOWER ROOM: Fully tiled shower cubicle with thermostatic shower unit and rain shower head. Low flush wc, wash hand basin, fully tiled walls. Heated towel rail, Velux window with views of the lough.



Outside

INTEGRAL GARAGE: 16' 7" \times 9' 4" (5.05m \times 2.84m) Roller shutter door to garage divided with store to front. Light and power. Worcester gas fired boiler.

Driveway leading to garage. Parking area for 2/3 cars. Enclosed rear low maintenance garden. Composite decked terrace leading to garden area in paving/patio areas and garden in astroturf. Raised flowerbeds with variety of plants and shrubs, two outside electric sockets and two outside taps.



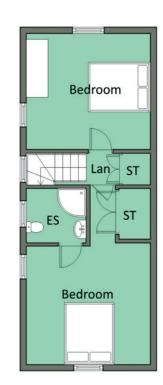


Telephone 028 9042 4747 www.templetonrobinson.com










Location:

Travelling from Crawfordsburn village towards Bangor, turn off the Crawfordsburn Road into Station Road and No 32 is on the right hand side.

North Down	- 028 90 42 4747
Lisburn Road	- 028 90 66 3030
Ballyhackamore	- 028 90 65 0000
Lisburn	- 028 92 66 1700
www.templetonrobinson.com	



These particulars do not constitute any part of an offer or contract. None of the statements contained in these particulars are to be relied on as statements or representations of fact and intending purchasers must satisfy themselves by inspection or otherwise to the correctness of each of the statements contained in these particulars. The Vendor does not make or give, neither Templeton Robinson, nor any person in its employment has any authority to make or give, any representation or warranty whatever in relation to this property. All dimensions are taken to nearest 3 inches.

